

Benjamin Smith,
Senior Transportation Planner



Overview

- Seattle transit today & STBD History
- Investments
- Service Provision
- Transportation Equity
- Impacts & Analysis
- 2018 Material Scope Change
- Looking Ahead

Seattle transit today & STBD History

- 2018 Population: 730,400 (~600K in 2010)
- King County Metro King County
 - RapidRide BRT, Trolleybus, local & express bus
- Sound Transit **SoundTransit**
 - Link light rail, ST Express regional bus, Sounder commuter rail
- City of Seattle City of Seattle
 - Monorail, Streetcar (South Lake Union, First Hill)

Seattle transit today & STBD History

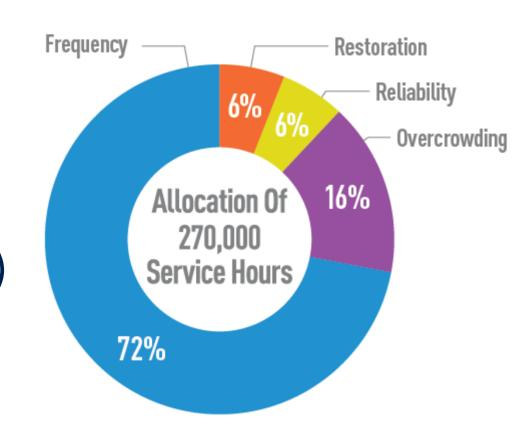
- Transportation Benefit Districts (TBDs)
- April 2014 King County Prop 1 (roads & transit), failed
- September 2014 "Phase 1" of service cuts
- November 2014 STBD Prop 1, passed!
 - \$60 Vehicle License Fee (VLF) increase, to \$80 total
 - 0.1% sales tax
 - ~45-50M/year in funding available over 6 years
 - Transit Advisory Board for oversight

Investments

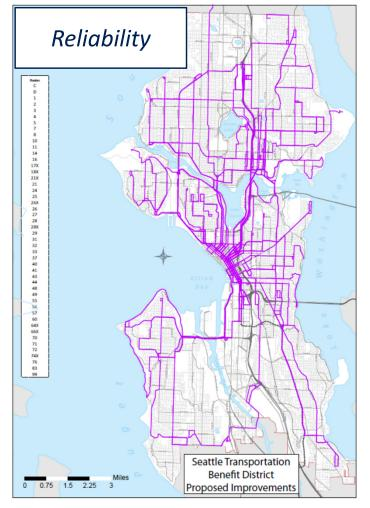
- Metro bus service on "Seattle routes"
 - 80% of stops within Seattle, full funding
- Investment types (270K annual hours)
 - Reliability
 - Overcrowding
 - Frequency

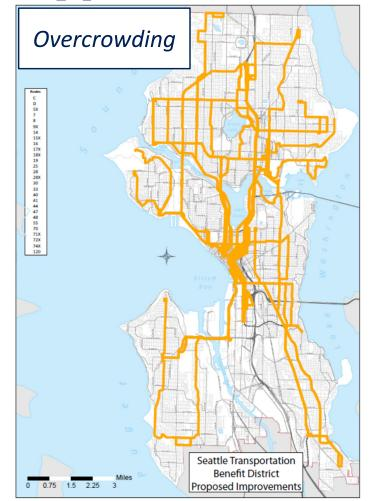


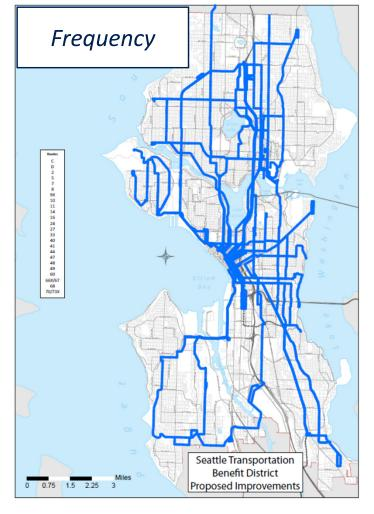
June 2015, September 2015, March 2016 service changes



Investments by Type, 2015-2016



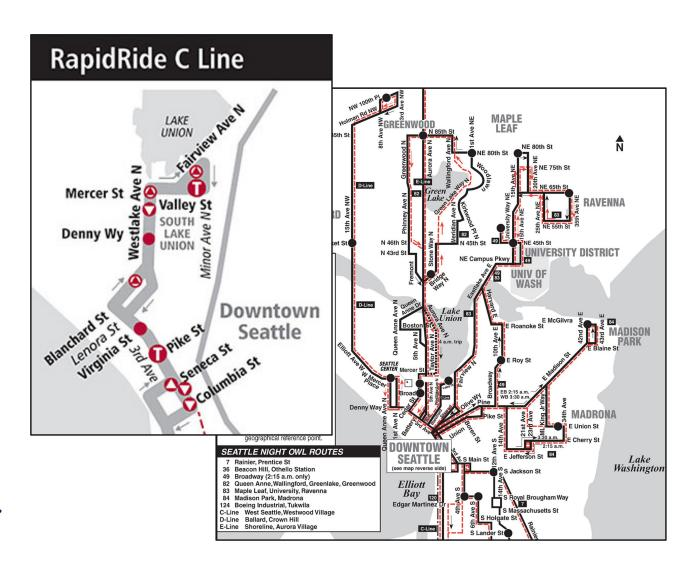






Other Investments

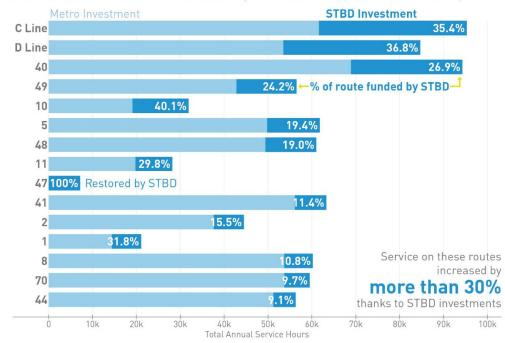
- RapidRide C line extension to South Lake Union
- Some route restoration
- Regional Partnerships
 - City of Mercer Island
 - King County Metro
- Night Owl routes 82, 83, 84 saved from deletion



Service Provision

- Community Mobility Contract (CMC)
- Supplantation
 - Metro funds high-priority overcrowding, reliability needs as budgets improve
 - Reinvested in off-peak frequency
- Service Coordination with Metro
 - March and September service changes

TOP 15 STBD INVESTMENTS (BY STBD SERVICE HOURS)



Transportation Equity

- VLF Rebate (\$20)
- Low-Income Access to Transportation
 - ORCA LIFT
 - Youth ORCA
 - Downtown Circulator
- Transportation Equity Program

YOUTH ORCA PROGRAM



2,680 Cards

Distributed to low-income high school and middle school students



440,000 Trips

Taken by students with City of Seattle Youth ORCA cards



\$648,000 Saved

In bus fare by participants of the Youth ORCA program

ORCA LIFT ENROLLMENT



King County, non-Seattle

2017

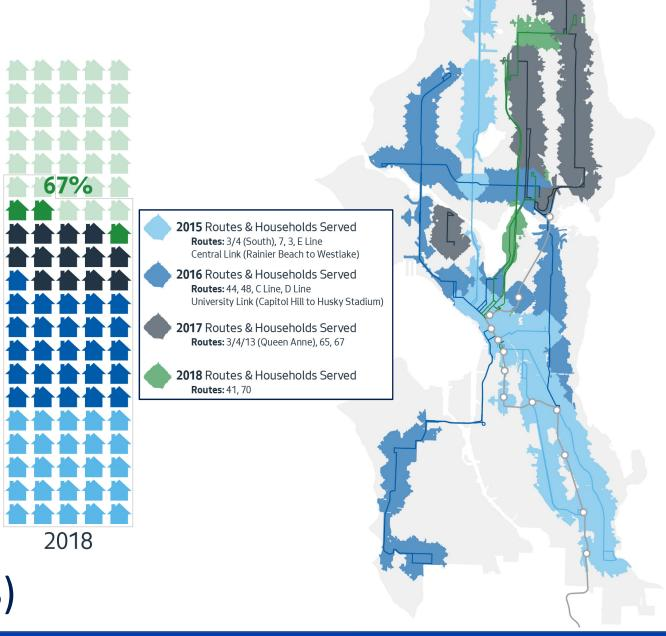
4% to 7%
of eligible residents
14,000 (2016) to 20,000 (2017)

Impacts & Analysis

RAPIDRIDE RIDERSHIP



- Ridership increases
- Greater household access to 10-minute frequent network (25% in 2015, to 67% in 2018)





Impacts & Analysis

- U Link re-investment
- Supplantation
- 15-minute Frequent Transit Network (FTN)
- Baseline Service Standard
 - 30-minute frequency,
 18 hours/day, 7 days/week
- Night Owl routes become Night Owl Network



Seattle TMP: Frequent Transit Network



Night Owl Network



Impacts & Analysis

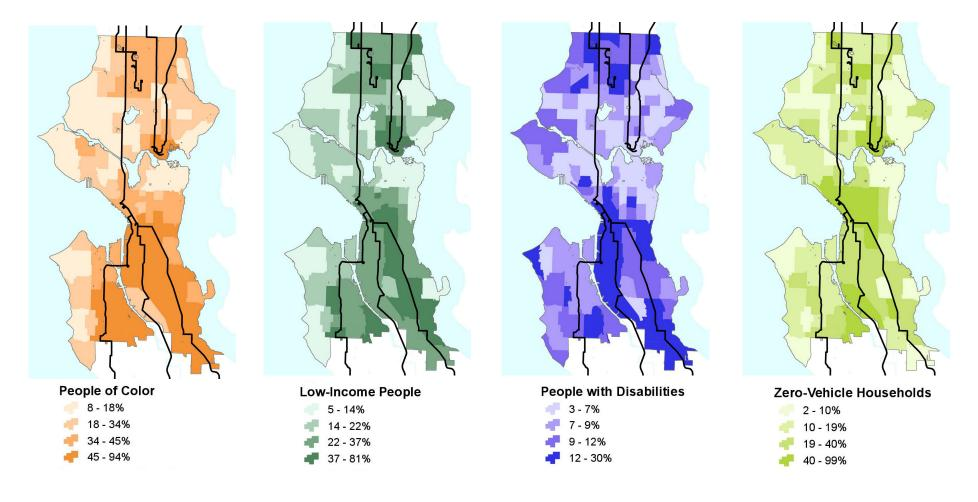
- 2016 & 2017 Annual Reports
- Outreach & Marketing
- Racial Equity Analysis





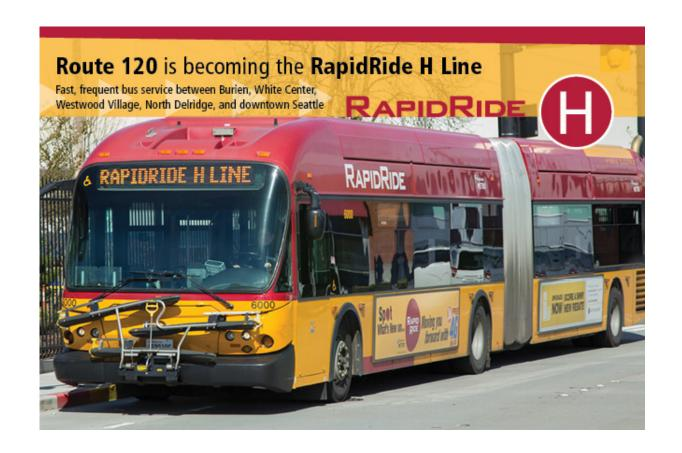


Impacts & Analysis - Racial Equity



2018 Material Scope Change

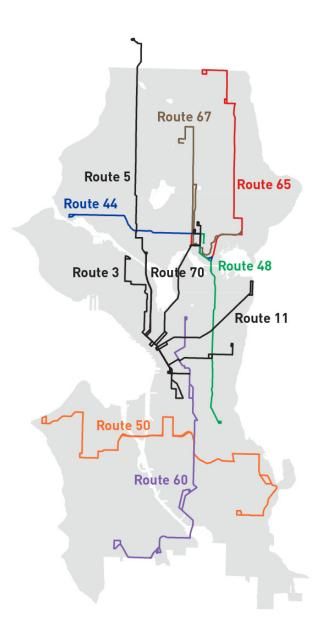
- Seattle Routes to 65% stop threshold (from 80%)
- RapidRide line investment
- ORCA Opportunity Program
- Transit Capital Investments
- Contracted Pilot (Proposed)





Looking Ahead

- Success Thanks Seattle voters!
- Communicating Benefits
- Transparency & Accountability
- Expanding 10- and 15-minute networks
- Planning for 2020
 - Coordination with King County Metro



Questions?

Benjamin Smith
Senior Transportation Planner
benjamin.smith@seattle.gov
(206) 684-4209

http://www.seattle.gov/transit/about-stbd