

# Interactive Technology for Transit Settings

Featuring Interactive Kiosks



#### Jeff Blankensop

**Director of National Accounts, Peerless-AV** 



- 30+ years of AV industry experience
- Worked closely with some of the largest organizations in the world:
  - Boston Red Sox, Canadian Tire Corporation,
     McDonald's, Panera Bread, Sam's Club, United Airlines
- Main areas of expertise include:
  - Menu board signage, interactive experiences, and selfordering kiosks







## Benefits of Interactive Kiosks

#### DID YOU KNOW?




Digital displays capture

4000/0

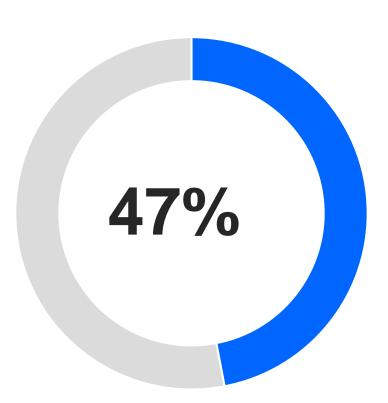
more views that static displays (Intel)

#### DID YOU KNOW?





70% of Americans recall seeing a digital video display in the past month...




said they specifically remember seeing an ad (Arbitron)

#### Who benefits from interactive kiosk solutions?



#### **Answer:**

Any transportation terminal that requires quick sharing of information to its travelers.



# Why are interactive kiosks becoming a must-have in transit settings?





Reduces perceived wait time, increases customer satisfaction



Cost effective



Real time info delivery



Flexible & can be adapted to your target audience



Proof of performance



Captures behavioral data



Reduces your carbon footprint

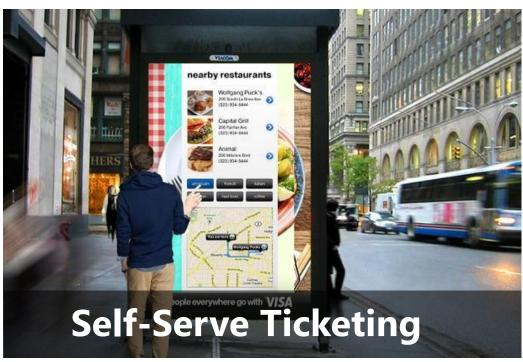


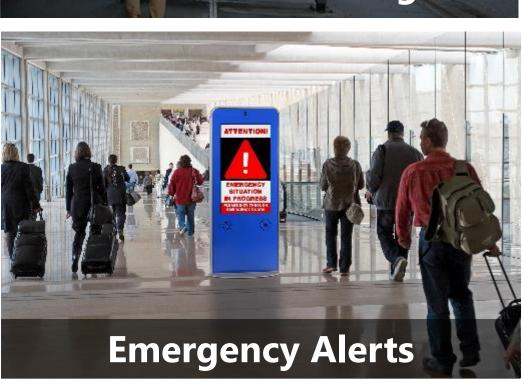
Emergency service alerts

#### Usage Examples

Examples of Interactive Kiosks in Mass Transit Applications



















# Top Considerations

When Choosing an Interactive Kiosk

## 1. What is your intended purpose/objective?

Top Considerations when Choosing an Interactive Kiosk

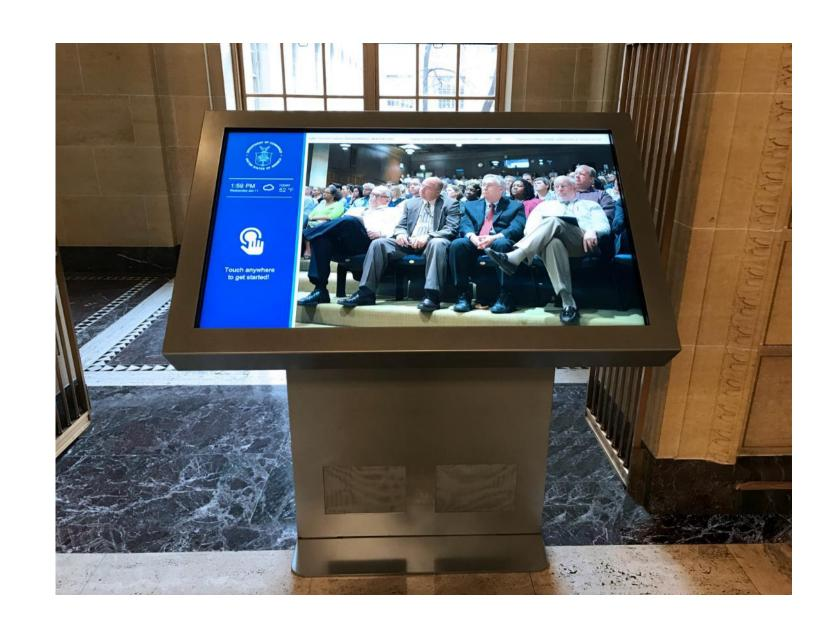


Is it to sell tickets?

Or, to direct traffic flow?

Or, to inform commuters?

Or, to entertain?



#### 2. What kind of content do you need?

Top Considerations when Choosing an Interactive Kiosk



Digital signage: Video, slideshow or image

Wayfinding

Concierge

Retail



## 3. What interactive features are you looking for?


Top Considerations when Choosing an Interactive Kiosk


peerless-AV®

Do you want touch?
IR or PCAP?
Single or multi-touch?

Gesture?

Or, sound?





#### 4. Do you want any optional add-ons?

Top Considerations when Choosing an Interactive Kiosk




Audio

Receipt printer

Camera

Cellular Wi-Fi

Custom graphics



#### 5. Where will the kiosk be placed?

Top Considerations when Choosing an Interactive Kiosk




Will it be indoors or outdoors?

Is weather a factor?

- -Shade, sun, rain, heat, cold, etc.
- -Does it need to be IP rated because of brake dust or diesel fuel?

Do you require a free-standing, on-wall, inwall, or ceiling kiosk?



#### 6. How will you get power/data to the kiosk?

Top Considerations when Choosing an Interactive Kiosk



Cable hook-up

Wi-Fi

Cell



## 7. Does your kiosk have security/vandalism features?

Top Considerations when Choosing an Interactive Kiosk



#### Locks:

-Key, cam lock, screw, touchpad

Safety glass

Camera

Data security



## 8. Is the kiosk tested/certified for your application?

Top Considerations when Choosing an Interactive Kiosk

















#### 9. Is the kiosk reliable/easy to maintain?

Top Considerations when Choosing an Interactive Kiosk



Does it have fans or filters?

How long will the kiosk last?

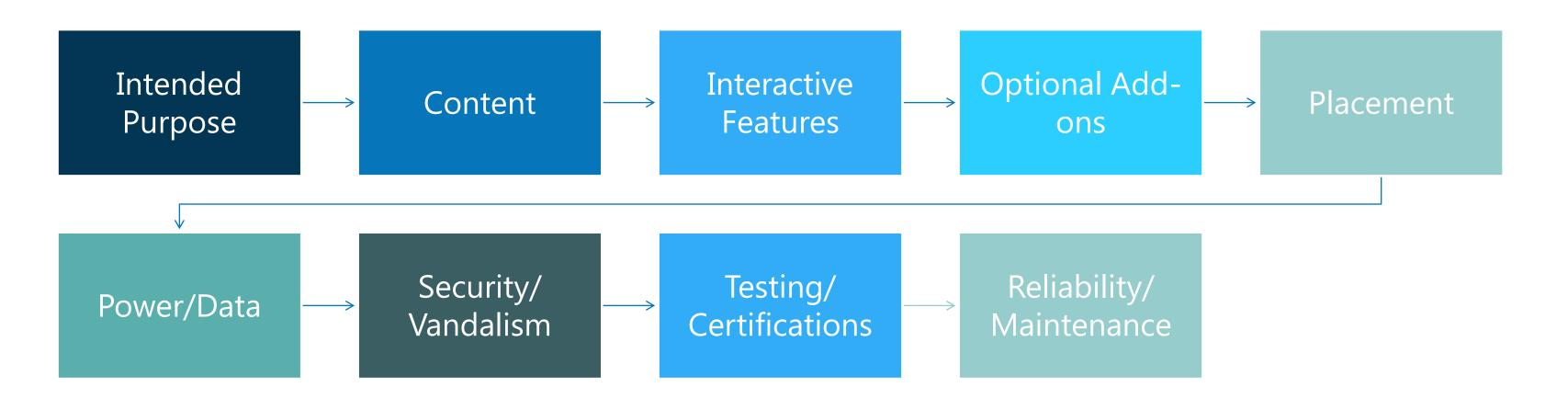
Technology life span?



#### Overview

Top Considerations when Choosing an Interactive Kiosk









# Thank you!

Jeff Blankensop
JBlankensop@peerless-av.com
630.375.5100

Peerless-AV - Booth 6565